




# COMPANY

Omega has served over 100,000 restaurants all over the world with its all-in-one platform.

Omega aims to improve everyone's culinary experience with its powerful POS solution that helps businesses save time, increase efficiency, and keep up with the fast-changing world.





Services

\_live


5.53 PM

# RESTAURANT SOLUTIONS

### **Omega POS:**

- Is a Cloud Based Restaurant Software Solution
- Is Easy to Use.
- Is a Safe and Secure Cloud Based Platform.
- Helps restaurants improve operations.

Helps Increase sales and create a better guest experience.









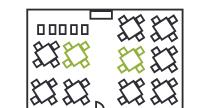
# FUTURE-PROOF RESTAURANT POS





**Cloud and Offline** 

**Multi-language** 



Floor and Table Management

**Split Checks** 

 $\leftarrow | | \rightarrow$ 

**Split Items** 





Powerful enough to meet the needs of every type and size of restaurant whether you operate a single restaurant or hundreds



**Promotions** 



**Item Counters** 



**Scale Interface** 

Online Delivery and e-commerce



Hold and Recall





It's the center of your business, online and in-store

Back Screen Display



**Credit Card** 

**Processing** 

Advance Payments



**Drive-Through** 

Delivery & Customer Database Drivers Dispatching & Tracking

### **ONE POWERFUL PLATFORM**

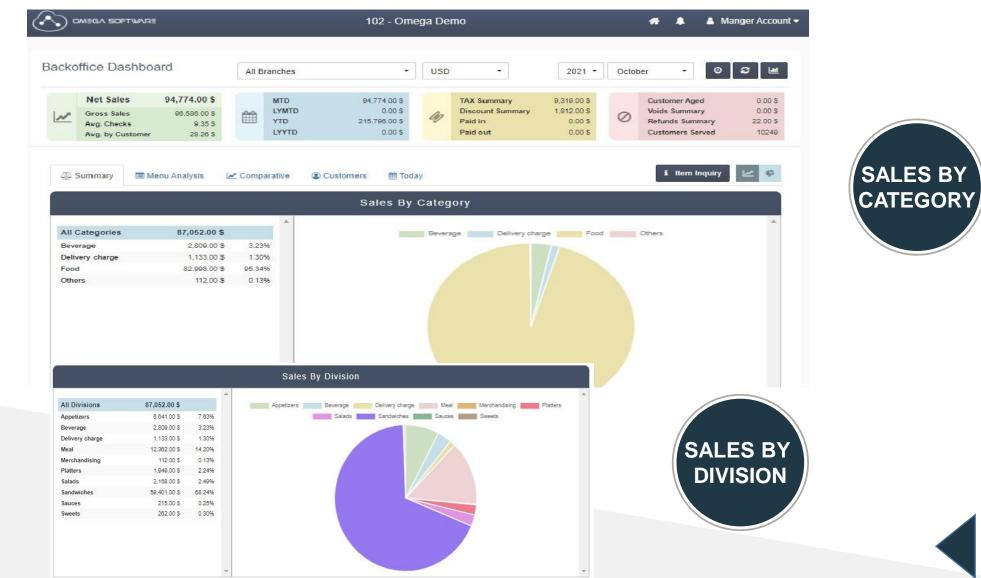
Whether you're looking to take a single store into multiple outlets, or looking to branch out your business in various locations around the world, Omega Enterprise can easily do it all!

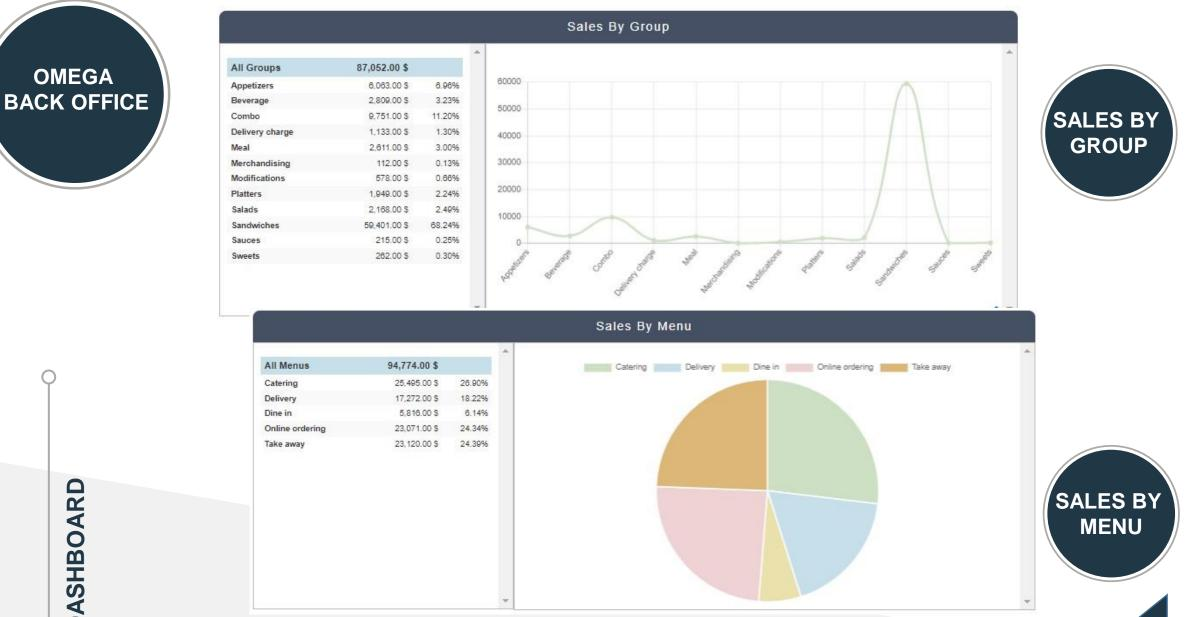
Q search	9	Back Office	Stock Management	Accounting	Reservation			
Back Office	+							
Stock Management	+							
Accounting	+			~		0		
Reservation	+				<u></u>	$\simeq$		
🖲 Digital Menu	+			Dashboard	Reports	Customers		
Club Management	+							
	2.3				~	~		CONT
					23	MENUS		CEN
				Items	Employees	Digital Menu		

OMEGA BACK OFFICE ſ

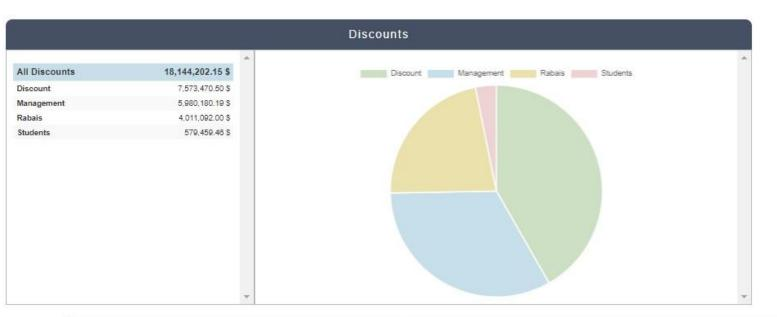


# FIGURES AT A GLANCE









949,248,685.39 \$

0.00 \$

42,084,000.00 \$

15,123,100.00 \$

125,999.52 \$

All Payments

Cash Cash cad

Diners

Online

Visa cad

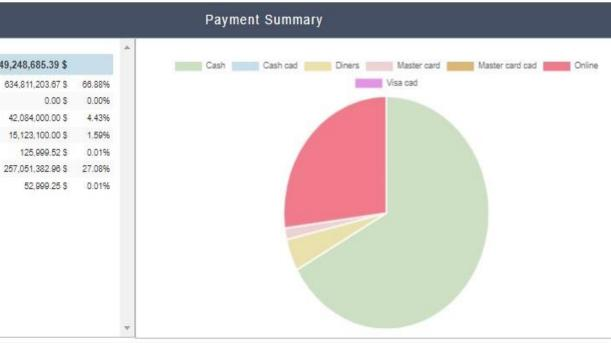
Master card

Master card cad

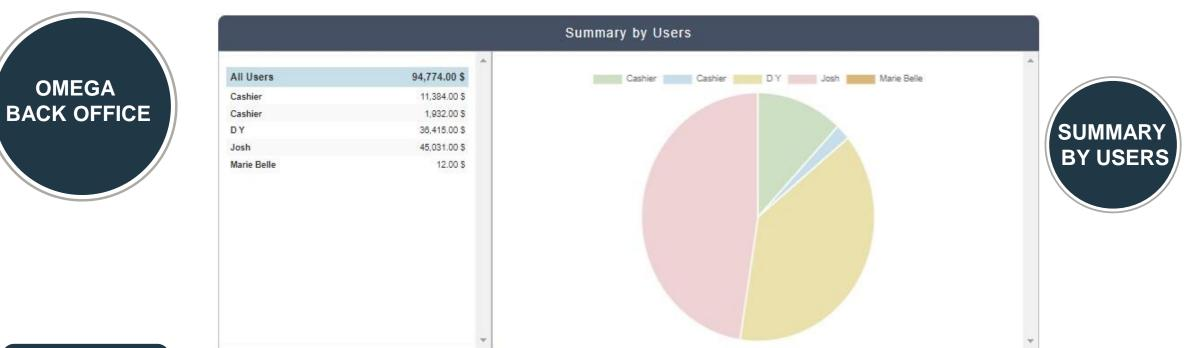


#### SUMMARY

DASHBOARD



PAYMENT SUMMARY



### MENU ANALYSIS

		Best Selling Item	s 🚯		
Food		Beverages		Others	
35,557.00 BIG CHICKEN	57,676.00 \$	16,149.00 PEPSI	5,147.00 \$	242.00 HOT CHILI PASTE	922.00 \$
15,856.00 BIG MEAT	49,775.00 \$	9,780.00 DIET PEPSI	2,818.00 \$		
26,237.00 CHICKEN ORIGINAL	46,515.00 \$	4,527.00 YOGURT	1,998.00 \$	Delivery Charge	
16,782.00 MEAT ORIGINAL	39,678.00 \$	4,238.00 SEVEN UP	1,230.00 \$	12,790.00 DELIVERY CHARGE	1,436.00 \$
10,456.00 QUESADILLA	37,972.00 \$	4,099.00 DIET SEVEN UP	1,116.00 \$	15.00 DELIVERY CHARGE B	15.00 \$
40,648.00 FRENCH FRIES BOX	29,179.00 \$	2,750.00 MIRINDA	851.00 \$		
6,786.00 ENCHILADA 10"	27,189.00 \$	1,057.00 ICED TEA PEACH	603.00 \$		
5,610.00 BIG DUO	18,085.00 \$	383.00 ICED TEA LEMON	235.00 \$		
3,085.00 MIGHTY CHICKEN	10,684.00 \$	5,573.00 WATER SMALL	221.00 \$		
1,354.00 MEAL CHICKEN	6,880.00 \$	84.00 SMALL BEER	96.00 \$		



			Menu Engineering	0			
			Food			A	
OMEGA	Star 🕦		Workhorse 🗊		Challenge 🕄		
	15,353 BIG MEAT	38,444.81 \$	34,373 BIG CHICKEN	25,164.68 \$	2,065 ATOUMIC LIMITED OFFER	7,373.00 \$	
BACK OFFICE	16,395 MEAT ORIGINAL	31,266.80 \$	39,567 FRENCH FRIES BOX	10,574.89 \$	1,557 MEAL MEAT	7,264.02 \$	
	25,613 CHICKEN ORIGINAL	28,128.36 \$	10,561 LE CAMOUFLAGE	2,718.11 \$	1,517 ORIGINAL MEAT TORTILLA 10"	4,888.04 \$	MEN
	10,016 QUESADILLA BALADIYA 10 INCH	23,729.85 \$	4,024 MEAT ENCHILADA	2,215.94 \$	524 MEAT PLATTER 1/2 KG	4,523.33 \$	ENGINEE
	6,522 ENCHILADA 10"	19,680.42 \$	7,797 FRENCH FRIES SANDWICH	1,667.73 \$	2,006 CHICKEN GUACAMOLE SALAD	4,509.13 \$	
	5,495 BIG DUO	17,280.00 \$	503 KOL W SHKOR	125.23 \$	1,184 MEAL CHICKEN	4,366.64 \$	
	7,738 LA BAGUETTE	8,793.77 \$	5,223 CHICKEN QUE SADILLA	118.63 \$	1,273 CON CARNE 10"	4,273.96 \$	
	3,496 KOL W SHKOR 10"	8,682.70 \$	3,832 ADD CHICKEN	39.76 \$	1,787 BIG DELI	4,093.07 \$	
	6,328 GO UPGRADE	8,434.00 \$	3,620 ADD BROWN BREAD	39.00 \$	1,252 THE FRENCHIES 2	3,967.00 \$	
	6,099 DJEJ ATOUMIC 10"	7,020.28 \$	3,701 No Paste	18.51 \$	1,206 DUO MIX MEAL 1	3,880.00 \$	

# Dog 🚯

Not Sold Items 🕚

	Dogo	
997	HUMMUS PLT	959.77 \$
1,926	DJEJ A "TOUMIC"	567.95 \$
 1 981	KOL W SHKOR	515 38 \$

1/2 PORTION CHICKEN STRIPS
BARBECUE CHICKEN
CHEESE ROLLS
CHICKEN AVOCADO
DELI BOUCHEE
DELI CHICKEN MEAL
DELI CHICKEN ORIGINAL BB
DELI CHICKEN ORIGINAL FB
DIET MIRINDA
LA TORTILLA TAWOUK

DASHBOARD

Low Co	ost Items
	Cost <= 10 % Q
YOGURT	10.00%
BARBECUE CHICKEN	9.13%
PEPSI	8.33%
DIET PEPSI	8.33%
DIET SEVEN UP	8.33%
SEVEN UP	8.33%
MIRINDA	8.33%
SMALL BEER	8.33%
DELI BOUCHEE	7.66%

# High Cost Items

Cost >= 20 % Q No High Cost Items Founds!



				Sales by Bra	unch	
				Sales by Dia	illich	
All Branches	94,774.00 \$		*			
Toronto	45,031.00 \$	47.51%	50000			
Montreal	36,427.00 \$	38.44%	45000			
New York	13,316.00 S	14.05%	40000 35000 30000 25000 20000 15000			

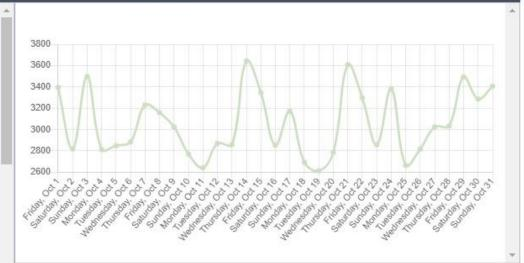
Sales by Day



### COMPARATIVE

OMEGA BACK OFFICE

All Days	94,774.00 \$
Friday, Oct 1	3,394.00 \$
Saturday, Oct 2	2,819.00 \$
Sunday, Oct 3	3,497.00 \$
Monday, Oct 4	2,813.00 \$
Tuesday, Oct 5	2,849.00 \$
Wednesday, Oct 6	2,884.00 \$
Thursday, Oct 7	3,230.00 \$
Friday, Oct 8	3,158.00 \$
Saturday, Oct 9	3,024.00 \$
Sunday, Oct 10	2,770.00 \$
Monday, Oct 11	2,641.00 \$
Tuesday, Oct 12	2,870.00 \$
Wednesday, Oct 13	2,858.00 \$
Thursday, Oct 14	3,642.00 \$
Friday, Oct 15	3, <mark>34</mark> 5.00 \$
Saturday, Oct 16	2,853.00 \$









SALES BY

HOUR



-



All Hours

00:00

01:00

09:00 10:00

11:00 12:00

13:00

14:00

15:00

16:00

17:00

18:00

19:00 20:00

21:00

22:00

OMEGA

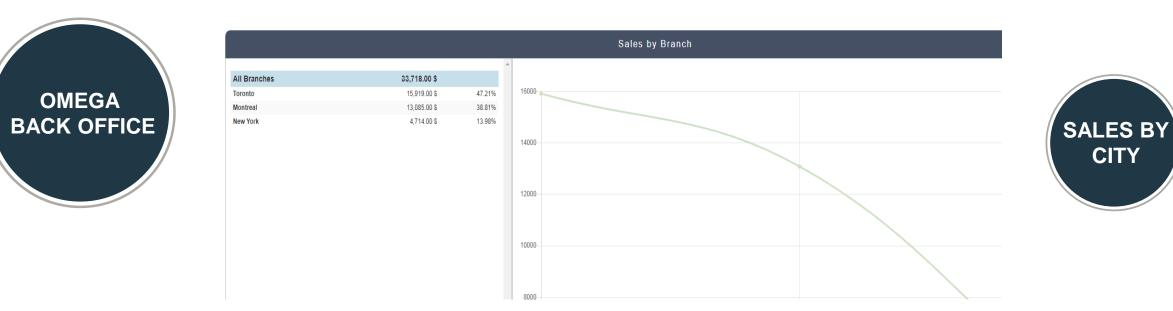








COMPARATIVE



### COMPARATIVE





GA				Custor	ners Statistics				
FFICE	Customers			Top Custo	mers	Top 10 Q		Demographics	cus
Total Number of Customers		37,315	MM KH			162.00 \$	Total		STA
New Customers		0	NA JA			138.00 \$			
Not Active Customers		230	EL HA			105.00 \$			
			IV SD			101.00 \$			
	<b>Delivery Orders</b>		ZI BA			94.00 \$			
Total Number of Delivery Ord	lers	1,578	MA KA			91.00 S			
Delivery Orders Value		22,419.00 \$	KA DA			90.00 \$			
			NA HA			87.00 \$			
			BI EL AN MA			85.00 \$ 83.00 \$			
De Summary	🔲 Menu Analy	sis 🛛 🗠 Compar	rative	Customers	🛗 Toda	y	i Item Ind	quiry 🗠 🔇	4
کے Summary	Menu Analy	sis <mark>⊯</mark> Compar Activities	rative	Customers	m Toda	y	i Item Ind Alerts	quiry 🗠 🤇	
Summary	Menu Analy		rative	Customers	f Toda	y			
کِکِ Summary Tab			ative	Customers	_	y Total Void	Alerts	auiry	
Tab	les	Activities	rative	Delivery	_		Alerts		
Tab Open Tables	les	Activities Guests Imber Of Guests	ative	Delivery Delivery orders		Total Void	Alerts s		АСТ
Tab Open Tables Open Tables	les 0.00 YT	Activities Guests Imber Of Guests To nb. of Guests	ative	Delivery Delivery orders Delivery charges	0.00 \$	Total Void Item Trans Total Paid	Alerts s sfer In	<ul> <li>0.00 \$</li> <li>0.00 \$</li> </ul>	АСТ
Tab Open Tables	<b>les</b> 0.00 YT <sup>\$</sup> To	Activities Guests Imber Of Guests TD nb. of Guests Ital nb. of Checks		Delivery Delivery orders		Total Void Item Trans Total Paid Total Paid	Alerts s sfer In Out	• 0.00 \$	
Tab Open Tables Open Tables	<b>les</b> 0.00 YT <sup>\$</sup> To	Activities Guests Imber Of Guests To nb. of Guests		Delivery Delivery orders Delivery charges	0.00 \$	Total Void Item Trans Total Paid Total Paid No Sale K	Alerts s sfer In Out	<ul> <li>0.00 \$</li> <li>0.00 \$</li> </ul>	ACT

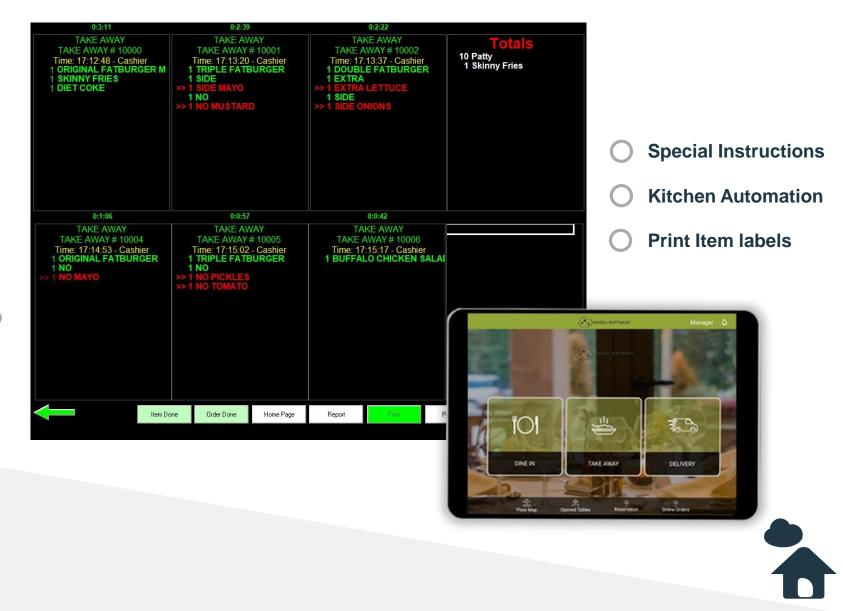
CUSTOMERS



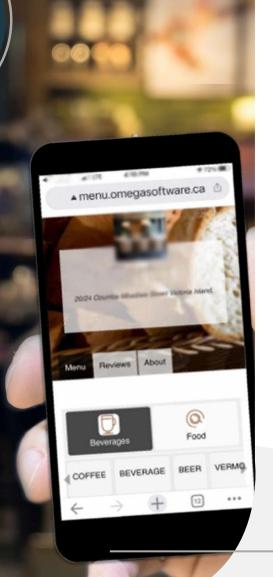


## **KITCHEN DISPLAY SYSTEM**

Increase your kitchen's performance to best serve your customers by ending communication issues between front of house and back of house staff through an **easy** to understand digital display.



DIGITAL MENU



### Showcase your menus in seconds

Make the dining experience for every guest, including guests with food allergies, an exceptional one



### Put calorie counts on menus

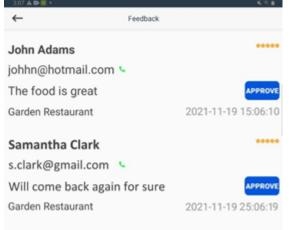


DIGITAL MENU



### Showcase your menus in seconds

### **Output** Get feedback from your guests







# ONLINE ORDERING

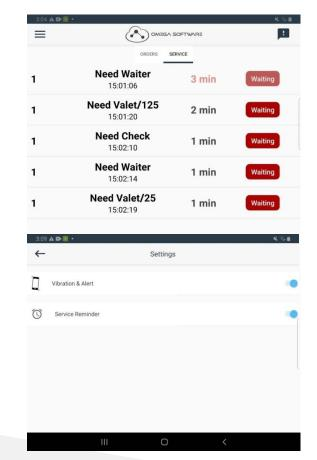
### Keep your revenue flowing, commission-free No application required

### **Guest Self ordering**

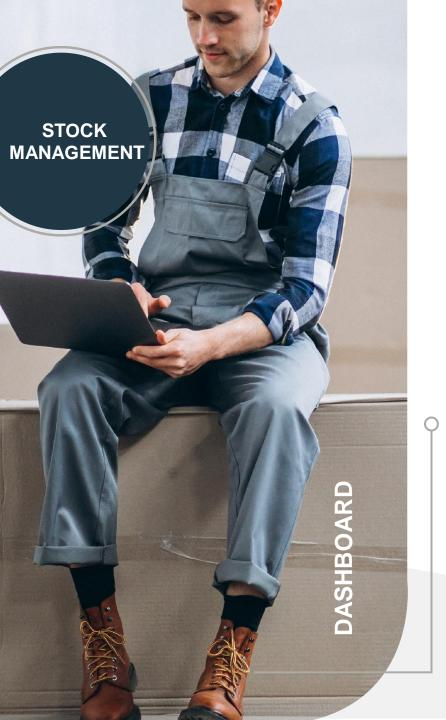
Let your guests place their orders and reorder at anytime using their phones. Free up your staff. Save time entering guest's orders.

3:05 🗛 🖬 💼 🔹					<b>秋帝日</b>	
<b>←</b>		History	r			
ORDERS		SERVICE		FEEDBACK		
From:	To:					
2021-10-01	2021-11	1-19		FILTER CL	.EAR	
Branch	cust.	Inv#	Table#	Date	Payt.	
Garden Restaurant	John Smith	12	1	2021-1 1-19 03 :00:27	Cash	
Garden Restaurant	Samantha Clark	13	1	2021-1 1-19 03 :00:50	Cash	
Garden Restaurant	Octavia Blake	14	1	2021-1 1-19 03 :01:30	Cash	
Garden Restaurant	John Adams	15	1	2021-1 1-19 03 :02:58	Cash	

3:04 🛦 🗗 🔝 🔹				¥ 8•1
$\equiv$ (		GA SOFTWARE	1	1
	ORDERS	SERVICE		
Name: John Smith Branch: Garden Restaurant Invoice#:12 Table#:1 Date:2021-11-19 03:00:27 Payment Type:Cash X Reject			✓ Approve	
Name: Samantha Clark Branch: Garden Restaurant Invoice#:13 Table#:1 Date:2021-11-19 03:00:50 Payment Type:Cash K Reject			✓ Approve	
Name: Octavia Blake Branch: Garden Restaurant Invoice#:14 Table#:1 Date:2021-11-19 03:01:30 Payment Type:Cash X Reject			✓ Approve	
Name: John Adams Branch: Garden Restaurant Invoice#:15 Table#:1 Date:2021-11-19 03:02:58 Payment Type:Cash X Reject			✓ Approve	
111	(	C	<	

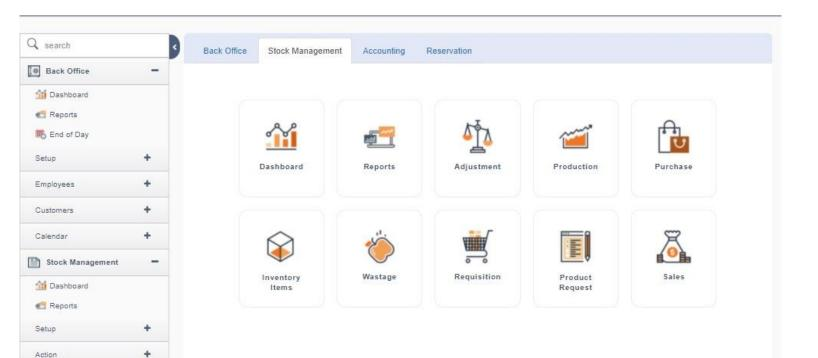


АРР

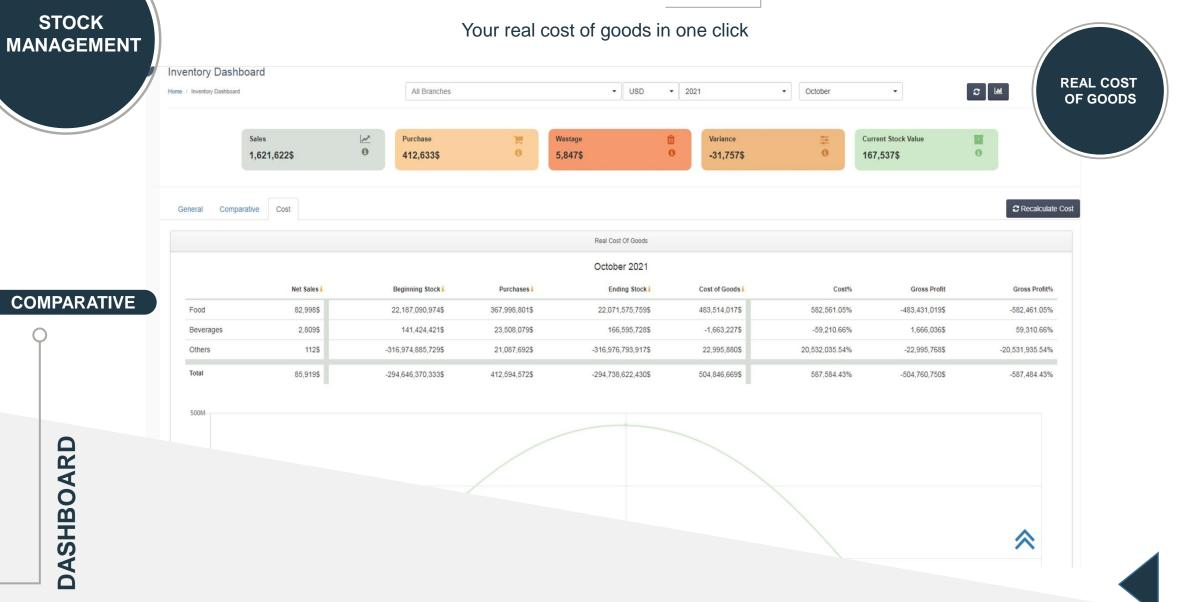


# CENTRALIZED INVENTORY

• Whether you're managing the inventory for multiple outlets around the world, or one store, Omega Inventory can easily do it all!



### FIGURES AT A GLANCE



## **MULTI-LEVEL RECIPE MANAGEMENT**

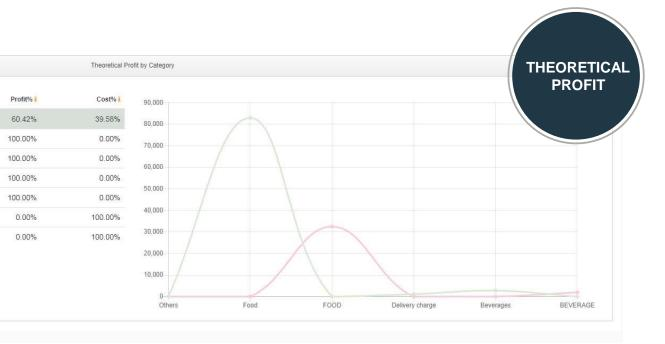




Delivery charge

FOOD

BEVERAGE



#### COMPARATIVE

#### Purchase by Category



Cost

0\$

0\$

0\$

0\$

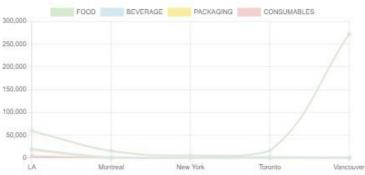
32,517\$

1,936\$

1,133\$

0\$

0\$





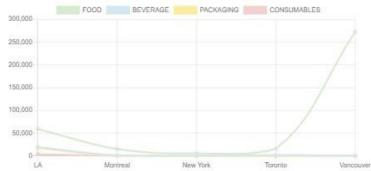


	Sales 1,621,622\$	0	Purchase 412,633\$	)H O	Wastage 5,847\$	0 0	Variance -31,757\$	₩ 0	Current Stock Value	0
eneral	Comparative	Cost								
					Trans	actions				182
nventory Ca	itegory	Sales	Purchase	Wastage	Variance	1.8M 1.8M				
TOOD		1,621,622\$	368,0385	5,807\$	-30,283\$	1.4M				
BEVERAG	Ę	0\$	23,506\$	4\$	95\$	1.2M				
PACKAGIN	G	0\$	17,041S	24\$	-1,268\$	800,000 600,000				
MERCHAN	DISING	0\$	05	12\$	2\$	400,000				
	BLES	0\$	4,048\$	0\$	-303\$	200,000		/		

### COMPARATIVE

# DASHBOARD

	FOOD	BEVERAGE	PACKAGING	CONSUMABLES
All Branches	368,038\$	23,506\$	17,041\$	4,0485
LA	59,137\$	19,387\$	17,041\$	4,048\$
Montreal	15,383\$	1,452\$	0\$	05
New York	5,633\$	581\$	0\$	0\$
Toronto	15,879\$	2,106\$	05	0\$
Vancouver	272,208\$	OS	0\$	0\$





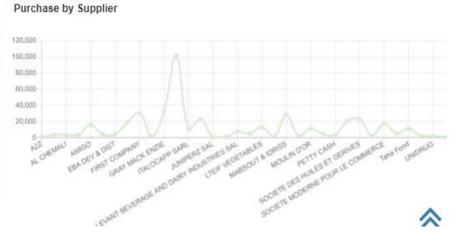
TRANSACTIONS



## WASTAGE AND LOST GOODS

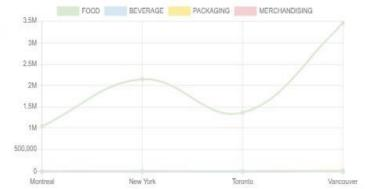
\*

Supplier	Amount
All Branches	412,633\$
A2Z	4175
AGHNATIOS for INDUSTRY & TRADING sarl.	3,540\$
AL CHEMALI	3,089\$
AL KANATER	3,509\$
AMIGO	15,871\$
ATYAB S.A.R.L.	3,5485



Wastage by Category

	FOOD	BEVERAGE	PACKAGING	MERCHANDISING
All Branches	8,014, <mark>102\$</mark>	3,986\$	28,811\$	11,398\$
Montreal	1,042,3125	0\$	0\$	0\$
New York	2,153,457\$	3,986\$	0\$	05
Toronto	1,384,327\$	05	0\$	0\$
Vancouver	3,454,007\$	0\$	28,811\$	11,3985





PURCHASE

ΒY

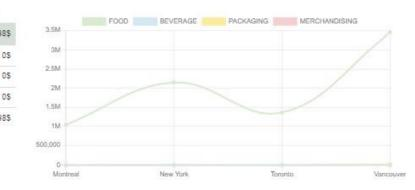
SUPPLIER

## WASTAGE AND LOST GOODS

Wastage by Category

Wastage by Type

	FOOD	BEVERAGE	PACKAGING	MERCHANDISING
All Branches	8,014,102\$	3,986\$	28,811\$	11,3985
Montreal	1,042,3125	0\$	0\$	05
New York	2,153,457\$	3,988\$	0\$	05
Toronto	1,384,327\$	0\$	0\$	05
Vancouver	3,454,007\$	0\$	28,811\$	11,3985



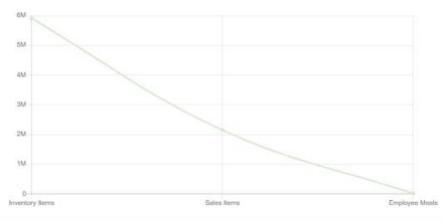


### COMPARATIVE

STOCK

MANAGEMENT









## **INTER-BRANDS & INTER-BRANCHES PRODUCT REQUESTS**

Dashb								
								Bileport 🗠
Ö	Requests from branches:	19633	💼 🕴 Items Below Min:	1	Product Expired/Almonic	0	O   Out of Stock Items:	0
0	Oty Not Delivered:	1012435.687733						

Production Items	# fams Balow Min		Requests from branches				
Vanoouver:	1	O Toronto:	7,237				
		Vanoouver:	504				
		Montreal:	7,289				
		New York:	4,738				
		LA:	65				

Gby Not Delivered								
Head Office:		0						
Toronto:	163,762.128							
Vancouver:	303,968.802							
Montreal:	171,389.457							
New York:	52,347.551							
LA:	320.967.75							

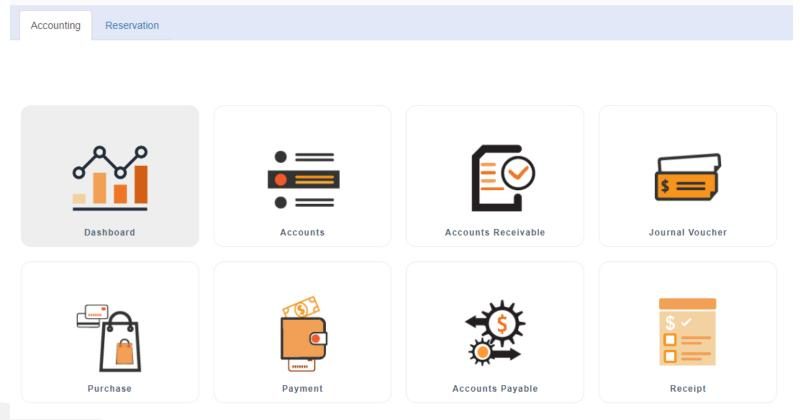
- Product Request
- Approval & Dispatch
- **Preparation** 
  - Receiving of goods

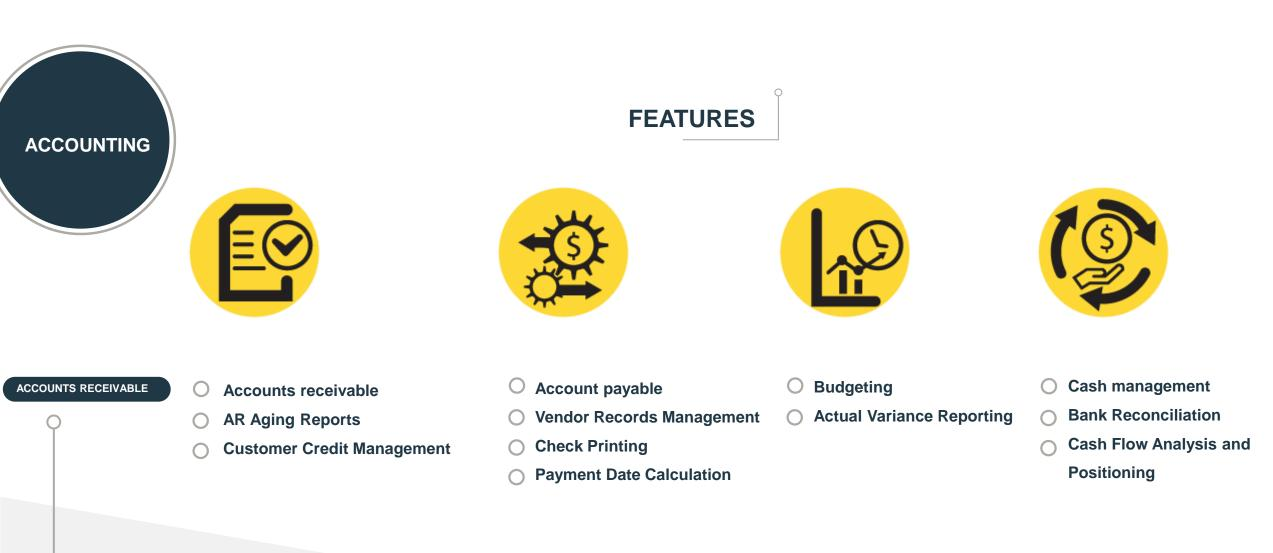




# ACCOUNTING MADE SIMPLE

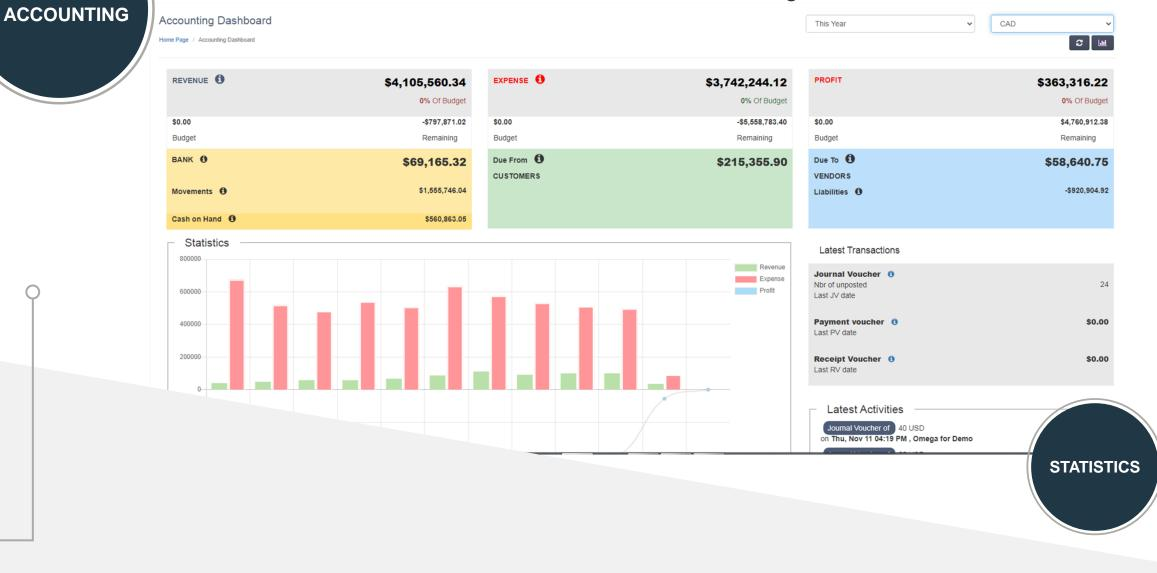
### Fully integrated with your POS and Inventory Management





### SIMPLIFY YOUR ACCOUNTING

### Faster Decision-Making





## STAY IN CONTROL ANYWHERE YOU ARE

#### Read real-time data from all your outlets

- Generate statistics and reports
- Receive push notification alerts in case of any suspicious activity
- Check your reservation status
- Look at your current table status and number of guests



- At any suspicious activity
- For every customer complaint
- At closing shift
- Anytime a void occurs
- Anytime a discount occurs
- Anytime a refund occurs








### O Comparative Sales

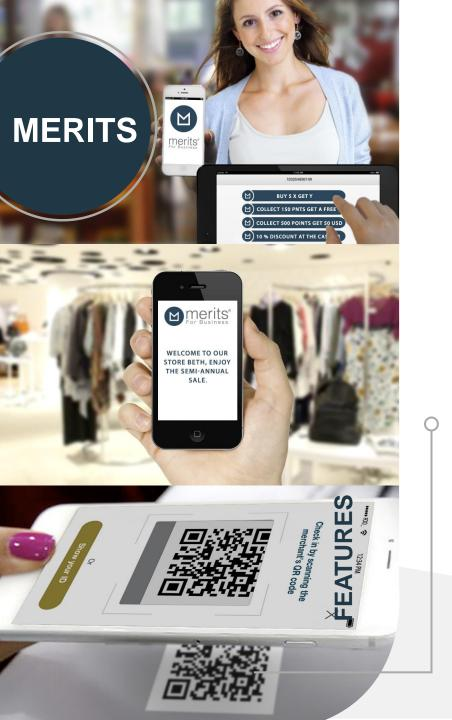
Reports and statistics



Menu analysis

	Home			1								
				С				Home		$\simeq$	С	← Inbox
Iontreal Paris Bordea USD 0 USD 0 USD A NA NA	nparative Sales (N lux Toronto 0 USD NA	ITD/LYMTD) Beirut 0 USD NA	Omega Sample Data 112,500 USD 112,500 USD	Calgary 0 USD NA	/ Montreal 0 USD NA	Paris 0 USD NA	Compar Bordeaux 0 USD NA	ative Sales (M Toronto 0 USD NA	ITD/LYMTD) Beirut 0 USD NA	Omega Sample Data 112,500 USD 112,500 USD	Calgar 0 USD NA	Alert Notification 2021-11-17 12:2 New Reservation for Customer: CHARBEL AL YAMMOUNI on Table(s):6 at Date: 17-Nov-21 12:27:2 Branch: Garden Restaurant
List	^		Charts		1	Lit	st	^		Charts		Alert Notification 2021-11-17 12: VOID ITEMS: On Table 340 By Employee Id: 1 : -1 GREEN SALAD -99.1 Reason:Change His Mind Branch: Garden Restaurant
	Burgers R	US			O Bar cha	rt 🔘 Pie char	t					
Canada Montreal 2021-11-24 09:35:57			1,92	6 USD	Lebanon Beirut Toronto			0.0%				Alert Notification 2021-11-16 11:0 DISCOUNT: On Table: 10000 Invoice #: 127223 By Employee Id: 2 Disc. Amount: 4949.62 Branch:Beirut
France Paris				0 USD								Alert Notification         2021-11-16 102           DISCOUNT: On Table: 10008 Invoice #: 127222 By Employee Id: 2 Disc. Amount: 53533.68         Branch: Beirut
2021-11-24 09:35:57								100.0 %				Alert Notification 2021-11-16 09: DISCOUNT: On Table: 10006 invoice #: 127220 By Employee Id: 2 Disc. Amount: 1000 Branch:Beir
Bordeaux 2021-11-24 09:35:57			1,933,828.	5 USD				Pizza R U	s			
Lebanon					Canada Calgary Halifax							Alert Notification 2021-11-16 09: DISCOUNT: On Table: 10005 Invoice #: 127219 By Employee Id: 2 Disc. Amount: 18854.81 Branch:Beirut
Toronto 2021-11-24 09:35:57			19	4 USD	Omega Sample D	lata	36.		27.0 %			Alert Notification 2021-10-25 11:2 REFUND ITENS: By Employee Id: 1 :-1 MANICURE-1 MANICURE Branch: Garden Restaurant
Beirut 2021-11-24 09:35:57				0 USD								
	Pizza R U	5						36.2 %				Alert Notification 2021-10-25 11:1 VOID ITEMS: 123 By Employee Id: 1 : Branch: Garden Restaurant
Canada			9,738.75	USD	France Paris							Alert Notification 2021-10-22 11:1
Omega Sample Data 2021-11-24 09:35:57			3,588.7	5 USD	Nice			0.0%				REFUND: Invoice Number: 100017 By Employee ld: 1 Amount:-238738.74 Branch:Beirut
Calgary 2021-11-24 09:35:57			2,62	5 USD				100.0 %				Alert Notification 2021 10 22 11:1 VOID ITEMS: On Table 98 By Employee Id: 1 : -1 SERVICE ITEM -5000 Reason:Change His Mind Branch:Beirut
Halifax			3.52	5 USD				1000 %				Alert Natification 2021-10.22 11-0

APP



# CUSTOMER LOYALTY


### Turn every guest into a regular

### **Flexible Reward Plans**

Get customers to come back by rewarding them for repeat behavior. The more they spend, the more they redeem, the more you make.

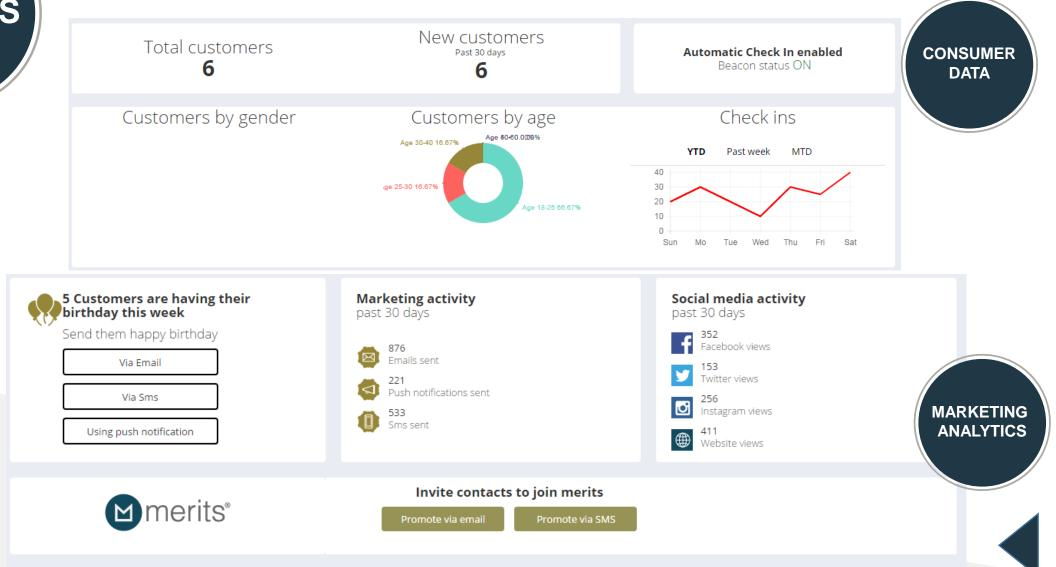
- Points
- Bonus Point on Birthday
- Cash back
- Automatic Discounts
- Gifts & Free Stuff
- Extra points on Special Days
- Discount on Selected Items
- Welcome Gift





# MULTI-LEVEL LOYALTY

### Give customers a reason to spend more

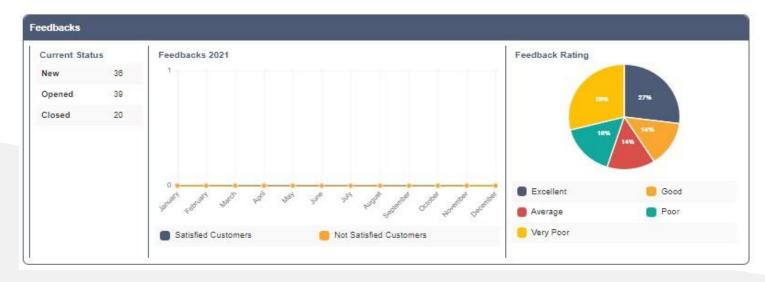



#### CRM Dashboard





MERITS





### SMART, AFFORDABLE AND VERY EASY TO USE

Flexible to your every need

# Effortless fleet management Tools to Help Keep Your Deliveries on Time

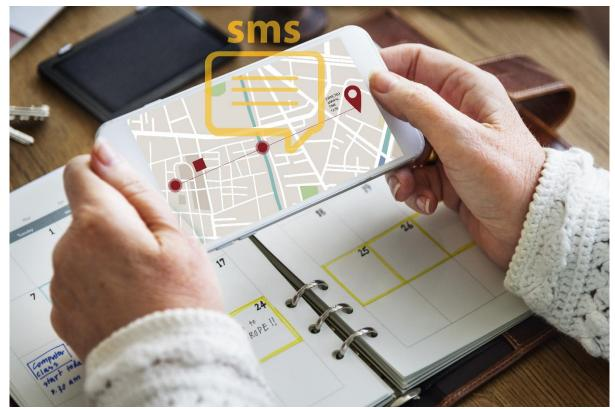
- Track your drivers' locations at any time
- Increase your driver fleet's performance
- Fully integrated with your POS
- Visually master your operation
- Drivers' App

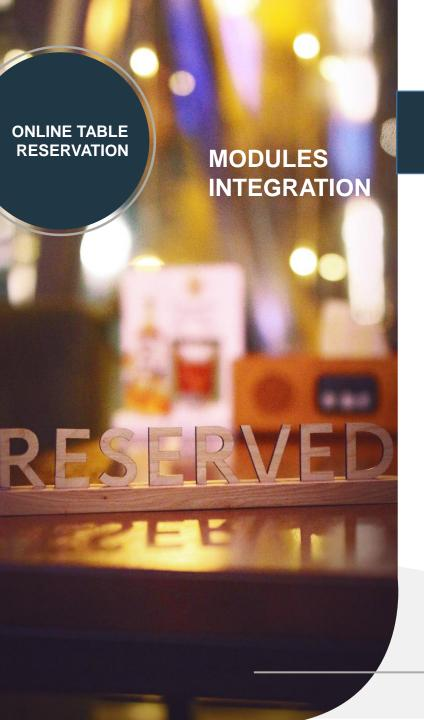
### **KEEP YOUR CUSTOMERS INFORMED**

DELIVERY DRIVERS FLEET MANAGEMENT

Track your deliveries and reduce customer service calls with automatic real-time notifications when orders are received, dispatched, or delivered

- Send your customers a link via SMS that will allow them to track their orders
- Order tracking
- Inform your customers when their order is received, ready, or dispatched





### TABLE RESERVATION SIMPLIFIED

Built to make your job easier so that you can focus on what really counts: Your guests

### Control guest flow and grow revenue

- 24/7 Online reservations
- Custom Floor Plans
- Automated Email or SMS Confirmation
- Wait List Management
- Dashboard & Reports

### **FEATURES**:

- Preferred customer table
- Improve operational efficiency
- Table setup Guestlist
- Waiting list
- Cancellation
- No show list
- Occupancy rate



### GET NEW RESERVATIONS FROM YOUR WEBSITE, FACEBOOK, OR INSTAGRAM PAGES

### **Reservations on-the-fly**

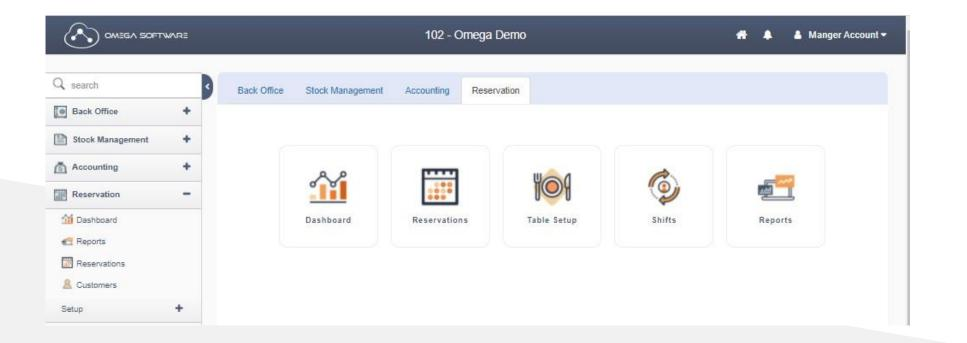
- Perfect for when you can't be on the floor
- Real-time edit access to your reservation and customer list from anywhere
- Built-in optimization tools that get the most revenue possible from your existing availability
- Share great customer feedback with your team, and action issues extremely fast





## STAY AHEAD OF COMPETITION WITH GUEST INTELLIGENCE

- Find patterns in diner behavior and fill gaps
- Take action before things happens
- Capacity management
- Spot trends and make better business decisions
- Track guest history, preferences and birthdays, and create custom lists








## A COMPLETE TECHNOLOGY SUITE

### The outstanding support you've always wanted

- Unlimited support included
- One-on-one onboarding session
- Training videos, Webinars and demos





### www.omegapos.com